


0.6mm Pitch Stacking Height 3mm to 16mm Connector


FX8, FX8C Series

FX8 Series



Note that FX8 series and FX8C series are not mated with each other.

FX8C Series



■Features

1. Stacking Height 3mm to 16mm available

The board to board stacking height can correspond to 3mm~16mm.

2. SMT Coplanarity

The coplanarity of the SMT solder area lead is maintained at the high accuracy of less than 0.1mm.

3. Mating Guide

The very small and guide rib is provided, and secures ± 0.6 mm self-alignment, considering the mating operativity into accounts.

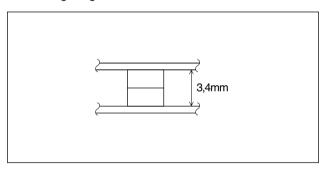
4. Mis-insertion Prevention

The boss prevents mis-insertion in the board to cause due to the boss position and boss diameter.

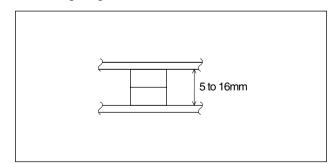
5. Two-piece Connection Product

In order to enhance the mating reliability for the fine pitch connector using two-pieces, the two-pieces of connectors are combined by our unique method, and can secure the mount position accuracy. In such a new concept, the two-piece connected product is prepared at every number of contacts (The standard mating pitch for the two-piece interconnected product in two rows is 11mm.)

Stacking Height 3,4mm-FX8 Series



Stacking Height 5 to 16mm-FX8C Series



■Applications

Note pc, business equipments, which require miniaturization or light-weight

FX8C Series

■Product Specifications

Rating Current rating 0.4A Voltage rating 100V AC Operating Temperature Range -55°C to +85°C Note 1. Operating Humidity Range 40% to 80% Storage Temperature Range -10°C to +60°C Note 2. Storage Humidity Range 40% to 70%					
	Rating	"	' ' ' '	" '	

Item	Specification	Condition
1. Insulation Resistance	100M ohms min.	250V DC
2. Withstanding voltage	No flashover or insulation breakdown.	300V AC/1 minute
3. Contact Resistance	80m ohms max.	100mA
4. Vibration	No electrical discontinuity of 1 μ s or more	Frequency: 10 to 55 Hz, single amplitude of 0.75 mm, 2 hours in each of the 3 directions.
5. Humidity (Steady state)	Contact resistance: 100m ohms max.Insulation resistance: 100M ohms min.	96 hours at temperature of 40°C and humidity of 90% to 95%
6. Temperature Cycle	Contact resistance: 100m ohms max.Insulation resistance: 100M ohms min.	(-55°C: 30 minutes, 15 to 35°C: 2 to 3 minutes
		85°C: 30 minutes, 15 to 35°C: 2 to 3minutes) 5 cycles
7. Durability (Mating/un-mating)	Contact resistance: 100m ohms max.	50 cycles
8. Resistance to Soldering heat	No deformation of components affecting performance.	Reflow: At the recommended temperature profile
		Manual soldering: 300°C for 3 seconds

Note 1: Includes temperature rise caused by current flow.

■Material

Part	Material	Fin	ish	Remarks
Insulator	PBS	Light	brown	UL94V-0
Header Contact	Phosphor bronze	Contact area Lead area	Gold plated Tin-lead plated	
Receptacle Contact	Phosphor bronze	Contact area Lead area	Gold plated Tin-lead plated	

Note: The black dots on the insulater will not affect performance.

■Ordering Information

●Single Product

$$\frac{FX8C}{0} - \frac{120}{9} \frac{P}{9} - \frac{SV}{0} \frac{1}{9} \frac{(22)}{9}$$

1 Series Name :	FX8C	Product height variation Blank: Standard (Minimum low profile)				
2 Number of Cont	acts :60, 80, 90, 120, 140	1: +1mm · · · · · 3:+3mm				
3 Connector type	P :Header	6 Packaging Type				
	S :Receptacle	Blank: Tray packaging				
4 Contact type	SV :Board vertical type	(21) : Tube packaging				
		(22) : Embossed tape package				

^{*}The embossed tape packaging product is 60 and 80 contacts only.

^{*}The packing of the FX8C-**P-SV6 type is the tray packaging and the tube packaging only.

●two-piece Connection Product	FX8C	- 120/120	<u>P</u>	<u>11</u>	- <u>SV</u>	<u>1</u>	<u>J</u>	
	•		•	^	•	•	•	

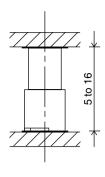
① Series Name :FX8	BC .	◆ Connector to Co	onnector Pitch
2 Number of Contacts	s: 60×2, 80×2, 90×2,	6 Contact type	SV : Board vertical type
	100×2, 120×2, 140×2	6 Product Height Variati	ion Blank : Standard (Minimum lot profile)
	Example: 120/120 = 240 contacts		1:+1mm · · · · · 3:+3mm
3 Connector Type :	P : Header	J: two-piece cor	nnection product
	S : Receptacle		

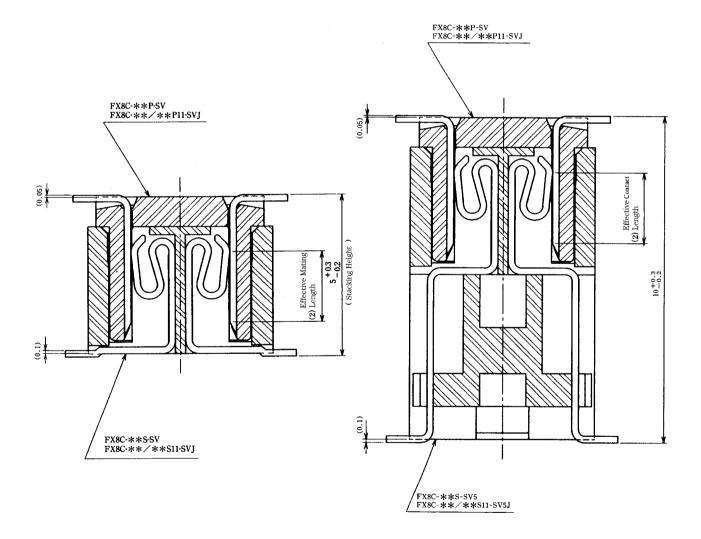
^{*}The standard packaging of the two-piece connection product is the tray packaging.

Note 2: The term "storage" refers to products stored for long period of time prior to mounting and use. Operating Temperature Range and Humidity range covers non conducting condition of installed connectors in storage, shipment or during transportation.

Stacking Height Variation


Receptacle Header	FX8C-**S-SV FX8C-**/**S11-SVJ	FX8C-**S-SV5 FX8C-**/**S11-SV5J
FX8C-**P-SV FX8C-**/**P11-SVJ	5mm	10mm
FX8C-**P-SV1 FX8C-**/**P11-SV1J	6mm	11mm
FX8C-**P-SV2 FX8C-**/**P11-SV2J	7mm	12mm
FX8C-**P-SV4 FX8C-**/**P11-SV4J	9mm	14mm
FX8C-**P-SV6 FX8C-**/**P11-SV6J	11mm	16mm

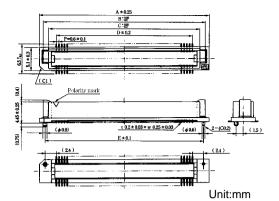




■Header (Single Product)

[FX8C-**P-SV]





Part Number	CL No.	Number of Contacts	Α	В	С	D	Е	Tube packaging Quantity (Pieces)
FX8C- 60P-SV(**)	578-0501-9-**	60	24.60	23.00	20.70	17.40	22.20	21
FX8C- 80P-SV(**)	578-0503-4-**	80	30.60	29.00	26.70	23.40	28.20	17
FX8C-100P-SV(**)	578-0505-0-**	100	36.60	35.00	32.70	29.40	34.20	14
FX8C-120P-SV(**)	578-0506-2-**	120	42.60	41.00	38.70	35.40	40.20	12
FX8C-140P-SV(**)	578-0507-5-**	140	48.60	47.00	44.70	41.40	46.20	10

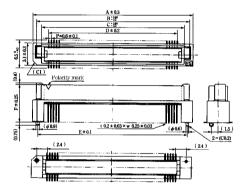
**Blank: Tray packaging product 21: Tube packaging product

22: Embossed tape packaging product

Note1: To order the tube packaging product, please determine the quantity for delivery, multiplying the tube packaging product by an integer. Note 2: The embossed tape packaging product is prepared for 60 and 80 contacts only. In addition, the product will be procured per reel unit. Please refer to the delivery form item on page A245 for details.







Unit: mm

Part Number	CL No.	Number of Contacts	Α	В	С	D	Е	F	Tube packaging Quantity (Pieces)	
FX8C- 60P-SV1(**)	578-0521-6-**							5.45		
FX8C- 60P-SV2(**)	578-0541-3-**	60	04.00	00.00	00.70	47.40	00.00	6.45		
FX8C- 60P-SV4(**)	578-0581-8-**	60	24.60	23.00	23.00 20.70	17.40	22.20	8.45	21	
FX8C- 60P-SV6(**)	578-0601-3-**							10.45		
FX8C- 80P-SV1(**)	578-0523-1-**							5.45		
FX8C- 80P-SV2(**)	578-0543-9-**	80	20.00	00.00	00.70	00.40	00.00	6.45	4.7	
FX8C- 80P-SV4(**)	578-0583-3-**	80	30.60	29.00	26.70	23.40	28.20	8.45	17	
FX8C- 80P-SV6(**)	578-0603-9-**							10.45		
FX8C-100P-SV1(**)	578-0525-7-**	400	36.60 35.00 32.70 29			5.45				
FX8C-100P-SV2(**)	578-0545-4- **			25.00	32.70	00.40	04.00	6.45	14	
FX8C-100P-SV4(**)	578-0585-9-**	100		35.00		29.40	34.20	8.45		
FX8C-100P-SV6(**)	578-0605-4-**							10.45		
FX8C-120P-SV1(**)	578-0526-0-**							5.45		
FX8C-120P-SV2(**)	578-0546-7-**	120	40.00	44.00	20.70	25.40	40.00	6.45	40	
FX8C-120P-SV4(**)	578-0586-1- * *	120	42.60	41.00	38.70	35.40	40.20	8.45	12	
FX8C-120P-SV6(**)	578-0606-7-**							10.45		
FX8C-140P-SV1(**)	578-0527-2-**							5.45		
FX8C-140P-SV2(**)	578-0547-0-**	140	49.60	47.00	44.70	44.40	46.20	6.45	10	
FX8C-140P-SV4(**)	578-0587-4-**	140	48.60 47	47.00	44.70	41.40		8.45	10	
FX8C-140P-SV6(**)	578-0607-0-**							10.45		


** Blank: Tray packaging product 21: Tube packaging product 22: Embossed tape packaging product

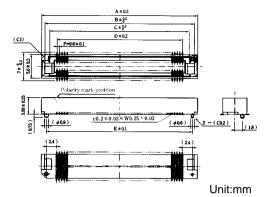
Note1:To order the tube packaging product, please determine a quantity for delivery, multiplying the tube packaging product by an integer. Note2:The embossed tape packaging product is prepared for 60 and 80 contacts only. In addition, the product will be sold per reel unit.

Please refer to the packaging specification item on page A245 for details.

Note3:The locator material is installed between leads for the FX8C-P-SV6 type.

■ Receptacle (Single Product) [FX8C-**S-SV]






Part Number	CL No.	Number of Contacts	Α	В	С	D	Е	Tube packaging Quantity (Pieces)
FX8C- 60S-SV(**)	578-0801-2-**	60	24.60	23.05	20.80	17.40	22.20	21
FX8C- 80S-SV(**)	578-0803-8-**	80	30.60	29.05	26.80	23.40	28.20	17
FX8C-100S-SV(**)	578-0805-3-**	100	36.60	35.05	32.80	29.40	34.20	14
FX8C-120S-SV(**)	578-0806-6-**	120	42.60	41.05	38.80	35.40	40.20	12
FX8C-140S-SV(**)	578-0807-9-**	140	48.60	47.05	44.80	41.40	46.20	10

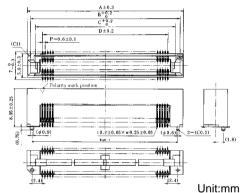
**Blank: Tray packaging product 21: Tube packaging product 22: Embossed tape packaging product

Note1: To order the tube packaging product, please determine a quantity for delivery, multiplying the tube packaging product by an integer.

Note2: The embossed tape packaging product is prepared for 60 and 80 contacts only. In addition, the product will be procured per reel unit. Please refer to the packaging specification item on page A245 for details.

[FX8C-**S-SV5]





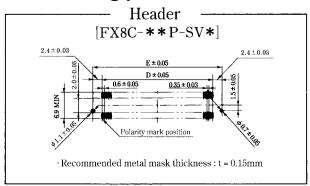
								•
Part Number	CL No.	Number of Contacts	Α	В	С	D	Е	Tube packaging Quantity (Pieces)
FX8C- 60S-SV5(**)	578-0821-0-**	60	24.60	23.05	20.80	17.40	22.20	21
FX8C- 80S-SV5(**)	578-0823-5-**	80	30.60	29.05	26.80	23.40	28.20	17
FX8C-100S-SV5(**)	578-0825-0-**	100	36.60	35.05	32.80	29.40	34.20	14
FX8C-120S-SV5(**)	578-0826-3-**	120	42.60	41.05	38.80	35.40	40.20	12
FX8C-140S-SV5(**)	578-0827-6-**	140	48.60	47.05	44.80	41.40	46.20	10

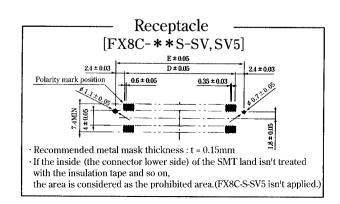
**Blank: Tray packaging product 21: Tube packaging product 22: Embossed tape packaging product

Note1: To order the tube packaging product, please determine a quantity for delivery, multiplying the tube packaging product by an integer.

Note2: The embossed tape package product is prepared for 60 and 80 contacts only. In addition, the product will be procured per reel unit. Please refer to the packaging specification item on page A245 for details.

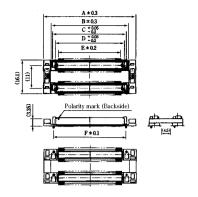
◆PCB mounting pattern





■Header (two-pieces Connection Product) [FX8C-**/**P11-SVJ]





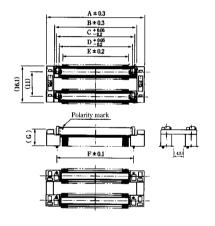
Unit:mm

Part Number	CL No.	Number of Contacts	А	В	С	D	Е	F
FX8C- 60/ 60P11-SVJ	578-0651-1	60×2	31.70	24.70	23.00	20.70	17.40	22.20
FX8C- 80/ 80P11-SVJ	578-0653-7	80×2	37.70	30.70	29.00	26.70	23.40	28.20
FX8C-100/100P11-SVJ	578-0655-2	100×2	43.70	36.70	35.00	32.70	29.40	34.20
FX8C-120/120P11-SVJ	578-0656-5	120×2	49.70	42.70	41.00	38.70	35.40	40.20
FX8C-140/140P11-SVJ	578-0657-8	140×2	55.70	48.70	47.00	44.70	41.40	46.20

Note: The two-piece connection product is packaged by tray.

[FX8C-**/**P11-SV1J] [FX8C-**/**P11-SV2J] [FX8C-**/**P11-SV4J] [FX8C-**/**P11-SV6J]





Unit: mm

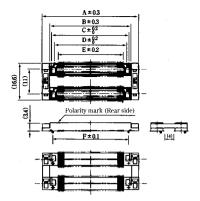
Part Number	CL No.	Number of Contacts	Α	В	С	D	Е	F	G	Н
FX8C- 60/ 60P11-SV1J	578-0671-9								4.35	5.45
FX8C- 60/ 60P11-SV2J	578-0691-6	000/0	31.70	24.70	23.00	20.70	17.40	22.20	5.35	6.45
FX8C- 60/ 60P11-SV4J	578-0731-9	60×2							7.35	8.45
FX8C- 60/ 60P11-SV6J	578-0751-6								9.35	10.45
FX8C- 80/ 80P11-SV1J	578-0673-4								4.35	5.45
FX8C- 80/ 80P11-SV2J	578-0693-1	00>/0	07.70	20.70	00.00	00.70	00.40	00.00	5.35	6.45
FX8C- 80/ 80P11-SV4J	578-0733-4	80×2	37.70	30.70	29.00	26.70	23.40	28.20	7.35	8.45
FX8C- 80/ 80P11-SV6J	578-0753-1								9.35	10.45
FX8C-100/100P11-SV1J	578-0675-0		43.70	36.70	35.00	32.70	29.40	34.20	4.35	5.45
FX8C-100/100P11-SV2J	578-0695-7	400\/0							5.35	6.45
FX8C-100/100P11-SV4J	578-0735-0	100×2							7.35	8.45
FX8C-100/100P11-SV6J	578-0755-7								9.35	10.45
FX8C-120/120P11-SV1J	578-0676-2								4.35	5.45
FX8C-120/120P11-SV2J	578-0696-0	4000/0	40.70	42.70	41.00	38.70	35.40	40.20	5.35	6.45
FX8C-120/120P11-SV4J	578-0736-2	120×2	49.70						7.35	8.45
FX8C-120/120P11-SV6J	578-0756-0								9.35	10.45
FX8C-140/140P11-SV1J	578-0677-5								4.35	5.45
FX8C-140/140P11-SV2J	578-0697-2	140>/0	55.70	40.70	47.00	44.70	41.40	40.00	5.35	6.45
FX8C-140/140P11-SV4J	578-0737-5	140×2		48.70	47.00			46.20	7.35	8.45
FX8C-140/140P11-SV6J	578-0757-2								9.35	10.45

Note1: The two-piece connection product is packaged by tray.

Note2: The locator material is installed between leads for the FX8C-**/**P1-SV6J type.

■Receptacle (two-piece Connection Product) [FX8C-**/**S11-SVJ]





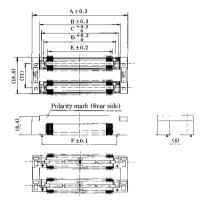
Unit:mm

Part Number	CL No.	Number of Contacts	Α	В	С	D	Е	F
FX8C-060/060S11-SVJ	578-0901-7	60×2	31.70	24.60	23.05	20.80	17.40	22.20
FX8C-080/080S11-SVJ	578-0903-2	80×2	37.70	30.60	29.05	26.80	23.40	28.20
FX8C-100/100S11-SVJ	578-0905-8	100×2	43.70	36.60	35.05	32.80	29.40	34.20
FX8C-120/120S11-SVJ	578-0906-0	120×2	49.70	42.60	41.05	38.80	35.40	40.20
FX8C-140/140S11-SVJ	578-0907-3	140×2	55.70	48.60	47.05	44.80	41.40	46.20

Note: The two-piece connection product is packaged by tray.

[FX8C-**/**S11-SV5J]






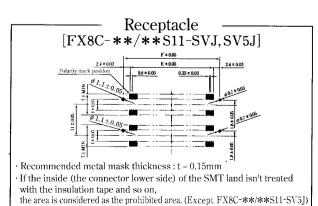
Unit:mm

Part Number	CL No.	Number of Contacts	Α	В	С	D	Е	F
FX8C-060/060S11-SV5J	578-0921-4	60×2	31.70	24.60	23.05	20.80	17.40	22.20
FX8C-080/080S11-SV5J	578-0923-0	80×2	37.70	30.60	29.05	26.80	23.40	28.20
FX8C-100/100S11-SV5J	578-0925-5	100×2	43.70	36.60	35.05	32.80	29.40	34.20
FX8C-120/120S11-SV5J	578-0926-8	120×2	49.70	42.60	41.05	38.80	35.40	40.20
FX8C-140/140S11-SV5J	578-0927-0	140×2	55.70	48.60	47.05	44.80	41.40	46.20

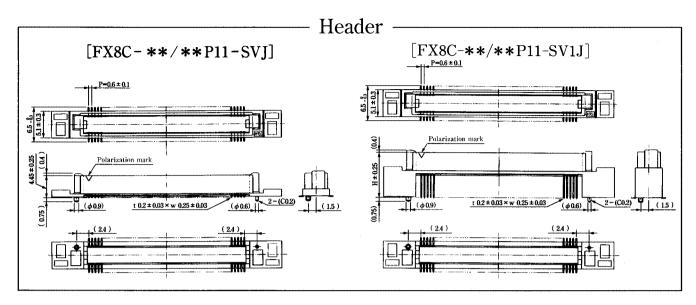
Note: The two-piece connection product is packaged by tray.

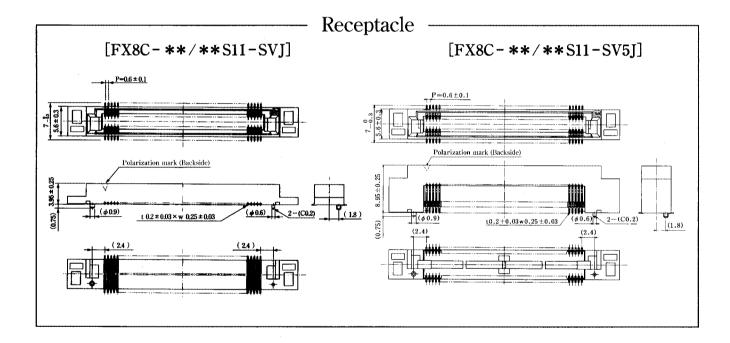
●PCB mounting pattern





● Detailed Figure After Joint Removal(Single Product in two-piece Connection Product)





The product information in this catalog is for reference only. Please request the Engineering Drawing for the most current and accurate design information.

All non-RoHS products have been discontinued, or will be discontinued soon. Please check the products status on the Hirose website RoHS search at www.hirose-connectors.com, or contact your Hirose sales representative.

◆Connector Precautions

1. Tolerance Clearance on Mating Side

The effective contact length of the product is set to 2.0mm. Please use the product so as to set to less than 12mm the clearance between the header and the receptacle in the mating process..

2. Fixation Between Mounting Boards

If this product is fixed only by mating force, Please consider the fixing method so as not to apply loads such as vibration, shock and so on.

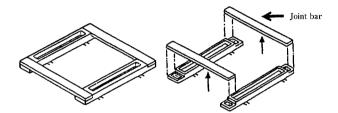
3. Stacking General Tolerance in Mating

Stack Amm
$$\longrightarrow$$
 A $^{+0.3}_{-0.2}$ mm

Note: Please Note that the above tolerance of the stacking height doesn't include the solder paste thickness.

4. Handling Two-piece Connection Product

Both joint bar edges of the two-piece connection product are fixed by joints, while the mating process can't be performed in that state. Before the mating process, please remove the joint bars as if pull it up. (Don't remove the joint bars before mounting on the board.)



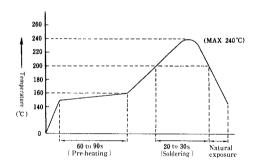




Before removing joint bar

After removing joint bar

5. Mounting Temperature Profile (Reference)



Applicable Conditions

Reflow system :IR reflow

Solder :Paste type 63 Sn/37 Pb

(Flux content 11 wt%)

Test board :Glass epoxy 161mm x 100mm x 1.6 mm

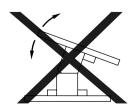
Metal mask thickness :0.15 mm

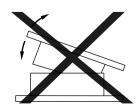
Recommended temperature profile.

The temperature may be slightly changed according to the solder paste type and amount.

6. Cautions

This product is made as the thin formed product in order to be miniaturized.





◆Packaging Type

Packaging Type	Number of Contacts	60 contacts	80 contacts	100 contacts	120 contacts	140 contacts			
	Packaged Product Pieces	21 pieces	17 pieces	14 pieces	12-pieces	10pieces			
Tube packaging	Sales Unit	Deliver the multiplied pieces. (Example) In case of 20 contacts,21 pieces, 4two-pieces,							
	Total Tube Length	550mm±2mm							
	Tape Width	44mm		56mm		72mm			
	Product Pitch	12mm							
Embossed Tape Packaging	Emboss Reel Diameter	Refer to the table on page A246 in this catalog.							
	Packaged Product Pieces	Refer to the table on page A246 in this catalog.							
	Sales Unit	Per reel							

^{*}The above packaging type is , as listed for the single product only.

● Packaging Specification

[Tube packaging]

●Header

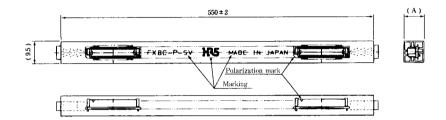
[FX8-**P-SV (21)]

[FX8-**P-SV1 (21)]

[FX8-**P-SV2 (21)]

[FX8-**P-SV4 (21)]

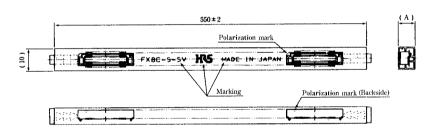
[FX8-**P-SV6 (21)]



Receptacle

[FX8C-**S-SV (21)]

[FX8C-**S-SV5 (21)]

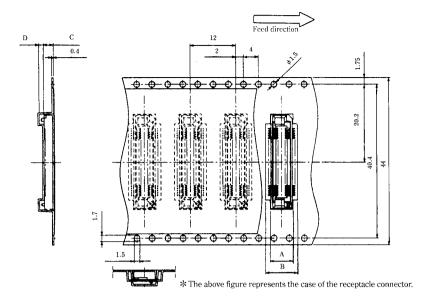


P/S	Part Number	Α
	FX8C-**P-SV (21)	9
	FX8C-**P-SV1 (21)	10
Header	FX8C-**P-SV2 (21)	11
	FX8C-**P-SV4 (21)	13
	FX8C-**P-SV6 (21)	15
Dogontoolo	FX8C-**S-SV (21)	7.4
Receptacle	FX8C-**S-SV5 (21)	12.4

In addition, the packaging type of the two-piece connection product is the tray packaging.

[Embossed Tape Package]

●Carrier Size Pattern



Unit: mm

P/S	Part Number	А	В	С	D	Е	Product Pieces
	FX8C-**P-SV (22)	5.5	7.9	5.2	1.2	φ370	1000 pieces
	FX8C-**P-SV1 (22)	5.5	7.9	6.2	1.2	φ370	1000 pieces
Header	FX8C-**P-SV2 (22)	5.5	7.9	7.2	1.2	<i>φ</i> 330	500 pieces
	FX8C-**P-SV4 (22)	5.5	7.9	9.2	1.2	φ370	500 pieces
	FX8C-**P-SV6 (22)	5.5	7.9	11.2	1.2	φ370	500 pieces
Receptacle	FX8C-**S-SV (22)	6.0	8.4	4.3	1.2	φ330	1000 pieces
	FX8C-**S-SV5 (22)	6.0	8.4	9.3	1.2	<i>φ</i> 370	500 pieces

**: Number of Contacts

